


# Welcome to The Tate

Located in West Chelsea at 535 West 23rd Street,
The Tate is a 14-story high-rise in close proximity
to landmarks like the renowned sports
complex Chelsea Piers, Hudson River
Park, The High Line Park, and
Hudson Yards.

· Located between 10th & 11th Ave

- · Seeking amenity retail users
- · Move-in ready retail boxes
- Divisions and combinations flexible



#### Overall Property





SPACES AVAILABLE

5



**GROUND FLOOR** 

1,127 - 3,714 SF



FRONTAGE

10 - 39 FT



CEILING HEIGHTS

16 FT

#### WEST 24TH STREET

#### Retail Space


## Opportunity

RETAIL SPACE DETAILS			
SPACE	SIZE	FRONTAGE	CEILING HT
Space A	1,127 sq ft	15 ft	16 ft
Space B	1,222 sq ft	20 ft	16 ft
Space C	1,365 sq ft	20 ft	16 ft
Space D	3,047 sq ft	39 ft	16 ft
Space E	2,394 sq ft	10 ft	16 ft





WEST 23RD STREET



SPACE A 1,127 sq ft

FRONTAGE 15 FT

CEILING HEIGHT 16 FT

SPACE B 1,222 sq ft


FRONTAGE 20 ft

CEILING HEIGHT 16 FT

**SPACE C** 1,365 sq ft

FRONTAGE 20 ft

CEILING HEIGHT 16 FT





### Vibrant Art District



ART GALLERIES

300



**NEW DEVELOPMENT** 

\$2 Billion



HIGHLINE PARK YEARLY REVENUE

\$80 Million



NEW DEVELOPMENT UNITS

930 Units





## Purchasing Power





MEDIAN HH INCOME

\$204,000



POPULATION

507,219



ANNUAL SPENDING BUDGET

\$5.3 Billion

